Financial Statements and Supplementary Schedules

For the year ended December 31, 2015

(With Independent Auditor's Report thereon)

Financial Statements and Supplementary Schedules For the year ended December 31, 2015 (With Independent Auditor's Report thereon)

CONTENTS

	<u>Page</u>
Independent Auditor's Report	1-3
Independent Auditor's Report on Internal Control over Financial Reporting and on Compliance and Other Matters Based on an Audit of Financial Statements Performed in Accordance	
with Government Auditing Standards	4-5
Management's Discussion and Analysis	6-13
District Wide Statement of Net Position	14
District Wide Statement of Activities	15
Governmental Funds Balance Sheet	16
Governmental Funds Statement of Revenues, Expenditures and Changes in Fund Balance	17-18
Governmental Funds Reconciliation of the Statement of Revenues, Expenditures and Changes in Fund Balance to the Statement of Activities	19
Fiduciary Funds Statement of Net Position	20
Fiduciary Funds Statement of Changes in Net Position	21
Notes to Financial Statements	22-37
Budgetary Comparison Schedule	38-39
Long-Term Debt Schedule of Serial Bonds Payable	40
Long-Term Debt Schedule of Obligations under Capital Leases	41
General Comments and Recommendations	42-43



680 Hooper Avenue, Bldg B, Suite 201, Toms River, NJ 08753 • Tel: 732.797.1333
618 Stokes Road, Medford, NJ 08055 • Tel: 609.953.0612
912 Highway 33, Suite 2, Freehold, NJ 07728 • Tel: 732.409.0800
6 E. Park Street, P.O. Box 614, Bordentown, NJ 08505 • Tel: 609.298.8639
795 Canton Street, Troy, PA 16947 • Tel: 570.297.5090
926 Main Street, Suite 103, Rome, PA 18837 • Tel: 570.297.5090

www.hfacpas.com

INDEPENDENT AUDITOR'S REPORT

Board of Fire Commissioners Fire District No. 1 of the Township of South Brunswick County of Middlesex Kendall Park, New Jersey 08824

Report on the Financial Statements

We have audited the accompanying financial statements of the governmental activities of each major fund and the aggregate remaining fund information of the Fire District No. 1 of the Township of South Brunswick, County of Middlesex, State of New Jersey, as of and for the year ended December 31, 2015, and the related notes to the financial statements, which collectively comprise the District's basic financial statements as listed in the table of contents.

Management's Responsibility for the Financial Statements

Management is responsible for the preparation and fair presentation of these financial statements in accordance with accounting principles generally accepted in the United States of America; this includes the design, implementation, and maintenance of internal control relevant to the preparation and fair presentation of financial statements that are free from material misstatement, whether due to fraud or error.

Auditors' Responsibility

Our responsibility is to express opinions on these financial statements based on our audit. We conducted our audit in accordance with auditing standards generally accepted in the United States of America and the standards applicable to financial audits contained in *Government Auditing Standards*, issued by the Comptroller General of the United States; and in compliance with audit standards prescribed by the Local Finance Board and by the Division of Local Government Services, Department of Community Affairs, State of New Jersey. Those standards require that we plan and perform the audit to obtain reasonable assurance about whether the financial statements are free from material misstatement.

An audit involves performing procedures to obtain audit evidence about the amounts and disclosures in the financial statements. The procedures selected depend on the auditors' judgment, including the assessment of the risks of material misstatement of the financial statements, whether due to fraud or error. In making those risk assessments, the auditor considers internal control relevant to the entity's preparation and fair presentation of the financial statements in order to design audit procedures that are appropriate in the circumstances, but not for the purpose of expressing an opinion on the effectiveness of the entity's internal control. Accordingly, we express no such opinion. An audit also includes evaluating the appropriateness of accounting policies used and the reasonableness of significant accounting estimates made by management, as well as evaluating the overall presentation of the financial statements.

We believe that the audit evidence we have obtained is sufficient and appropriate to provide a basis for our audit opinions.

Opinions

In our opinion, the financial statements referred to above present fairly, in all material respects, the respective financial position of the governmental activities of each major fund and the aggregate remaining fund information of the Fire District No. 1 of the Township of South Brunswick, County of Middlesex, State of New Jersey, as of December 31, 2015, and the respective changes in financial position for the year then ended in accordance with accounting principles generally accepted in the United States of America.

Other Matters

Required Supplementary Information

Accounting principles generally accepted in the United States of America require that the management's discussion and analysis and budgetary comparison information on pages 6-13 and 38-39 be presented to supplement the basic financial statements. Such information, although not a part of the basic financial statements, is required by the Governmental Accounting Standards Board who considers it to be an essential part of financial reporting for placing the basic financial statements in an appropriate operational, economic, or historical context. We have applied certain limited procedures to the required supplementary information in accordance with auditing standards generally accepted in the United States of America, which consisted of inquiries of management about the methods of preparing the information and comparing the information for consistency with management's responses to our inquiries, the basic financial statements, and other knowledge we obtained during our audit of the basic financial statements. We do not express an opinion or provide any assurance on the information because the limited procedures do not provide us with sufficient evidence to express an opinion or provide any assurance.

Other Information

Our audit was conducted for the purpose of forming opinions on the financial statements that collectively comprise the Fire District No. 1 of the Township of South Brunswick's basic financial statements. The long-term debt schedule of serial bonds payable and the long-term debt schedule of obligations under capital leases on pages 40 and 41 are presented for purposes of additional analysis and are not a required part of the basic financial statements.

The long-term debt schedule of serial bonds payable and the long-term debt schedule of obligations under capital leases on pages 40 and 41 is the responsibility of management and was derived from and relates directly to the underlying accounting and other records used to prepare the basic financial statements. Such information has been subjected to the auditing procedures applied in the audit of the basic financial statements and certain additional procedures, including comparing and reconciling such information directly to the underlying accounting and other records used to prepare the basic financial statements themselves, and other additional procedures in accordance with auditing standards generally accepted in the United States of America. In our opinion, the long-term debt schedule of serial bonds payable and the long-term debt schedule of obligations under capital leases is fairly stated, in all material respects, in relation to the basic financial statements as a whole.

Other Reporting Required by Government Auditing Standards

In accordance with *Government Auditing Standards*, we have also issued our report dated March 02, 2016 on our consideration of the Fire District No. 1 of the Township of South Brunswick's internal control over financial reporting and on our tests of its compliance with certain provisions of laws, regulations, contracts, and grant agreements and other matters. The purpose of that report is to describe the scope of our testing of internal control over financial reporting and compliance and the results of that testing, and not to provide an opinion on internal control over financial reporting or on compliance. That report is an integral part of an audit performed in accordance with *Government Auditing Standards* in considering Fire District No. 1 of the Township of South Brunswick's internal control over financial reporting and compliance.

HOLMAN FRENIA ALLISON, P.C.

Certified Public Accountants

March 02, 2016 Toms River, New Jersey



680 Hooper Avenue, Bldg B, Suite 201, Toms River, NJ 08753 • Tel: 732.797.1333 618 Stokes Road, Medford, NJ 08055 • Tel: 609.953.0612 912 Highway 33, Suite 2, Freehold, NJ 07728 • Tel: 732.409.0800 6 E. Park Street, P.O. Box 614, Bordentown, NJ 08505 • Tel: 609.298.8639

> 795 Canton Street, Troy, PA 16947 • Tel: 570.297.5090 926 Main Street, Suite 103, Rome, PA 18837 • Tel: 570.297.5090

www.hfacpas.com

INDEPENDENT AUDITOR'S REPORT ON INTERNAL CONTROL OVER FINANCIAL REPORTING AND ON COMPLIANCE AND OTHER MATTERS BASED ON AN AUDIT OF FINANCIAL STATEMENTS PERFORMED IN ACCORDANCE WITH GOVERNMENT AUDITING STANDARDS

Board of Fire Commissioners Fire District No. 1 of the Township of South Brunswick:

We have audited, in accordance with the auditing standards generally accepted in the United States of America and the standards applicable to financial audits contained in *Government Auditing Standards* issued by the Comptroller General of the United States and audit requirements as prescribed by the Local Finance Board and by the Division of Local Government Services, Department of Community Affairs, State of New Jersey, the financial statements of the governmental activities of each major fund and the aggregate remaining fund information of Fire District No. 1 of the Township of South Brunswick, as of and for the year ended December 31, 2015, and the related notes to the financial statements, which collectively comprise Fire District No. 1 of the Township of South Brunswick's basic financial statements, and have issued our report thereon dated March 02, 2016.

Internal Control Over Financial Reporting

In planning and performing our audit of the financial statements, we considered Fire District No. 1 of the Township of South Brunswick's internal control over financial reporting (internal control) to determine the audit procedures that are appropriate in the circumstances for the purpose of expressing our opinions on the financial statements, but not for the purpose of expressing an opinion on the effectiveness of Fire District No. 1 of the Township of South Brunswick's internal control. Accordingly, we do not express an opinion on the effectiveness of Fire District No. 1 of the Township of South Brunswick's internal control.

A *deficiency in internal control* exists when the design or operation of a control does not allow management or employees, in the normal course of performing their assigned functions, to prevent, or detect and correct, misstatements on a timely basis. A *material weakness* is a deficiency, or a combination of deficiencies, in internal control, such that there is a reasonable possibility that a material misstatement of the entity's financial statements will not be prevented, or detected and corrected on a timely basis. A *significant deficiency* is a deficiency, or a combination of deficiencies, in internal control that is less severe than a material weakness, yet important enough to merit attention by those charged with governance.

Our consideration of internal control was for the limited purpose described in the first paragraph of this section and was not designed to identify all deficiencies in internal control that might be material weaknesses or significant deficiencies and therefore, material weaknesses or significant deficiencies may exist that were not identified. Given these limitations, during our audit we did not identify any deficiencies in internal control that we consider to be material weaknesses. However, material weaknesses may exist that have not been identified.

Compliance and Other Matters

As part of obtaining reasonable assurance about whether Fire District No. 1 of the Township of South Brunswick's financial statements are free from material misstatement, we performed tests of its compliance with certain provisions of laws, regulations, contracts, and grant agreements, noncompliance with which could have a direct and material effect on the determination of financial statement amounts. However, providing an opinion on compliance with those provisions was not an objective of our audit, and accordingly, we do not express such an opinion. The results of our tests disclosed one instance of noncompliance or other matters that are required to be reported under *Government Auditing Standards* and audit requirements as prescribed by the Local Finance Board and by the Division of Local Government Services, Department of Community Affairs State of New Jersey as finding number 2015-001.

Purpose of this Report

The purpose of this report is solely to describe the scope of our testing of internal control and compliance and the results of that testing, and not to provide an opinion on the effectiveness of the entity's internal control or on compliance. This report is an integral part of an audit performed in accordance with *Government Auditing Standards* in considering the entity's internal control and compliance. Accordingly, this communication is not suitable for any other purpose.

HOLMAN FRENIA ALLISON, P.C.

Certified Public Accountants

March 02, 2016 Toms River, New Jersey

FIRE DISTRICT NO. 1 OF THE TOWNSHIP OF SOUTH BRUNSWICK MANAGEMENT DISCUSSION AND ANALYSIS FOR THE YEAR ENDED DECEMBER 31, 2015

As management of Fire District No. 1 of the Township of South Brunswick, we offer readers of the Fire District No. 1 of the Township of South Brunswick financial statements this narrative overview and analysis of the financial activities of the Fire District No. 1 of the Township of South Brunswick for the year ended December 31, 2015. The intent of this narrative is to look at Fire District No. 1 of the Township of South Brunswick's overall financial performance in terms easily understood by the lay person. Please read this in conjunction with the District's financial statements which begin on page 14. Notes to the financial statements will provide the reader with additional useful information and they begin on page 22.

FINANCIAL HIGHLIGHTS

- ➤ The assets of the District exceeded its liabilities at December 31, 2015 by approximately \$2.75 million. In 2014 the excess was \$2.73 million. This is an increase of approximately \$20,000. The increase is due to revenues coming in higher than expenditures in 2015 by approximately \$20,000.
- > During 2015 Fire District No. 1 of the Township of South Brunswick operated at a surplus of approximately \$19,000. The deficit in 2014 was approximately (\$23,000).
- The District decreased their cash in bank by approximately (\$125,672).
- ➤ The District increased their current liabilities by approximately \$20,734 but decreased their non-current liabilities by approximately (\$206,300) in 2015.

USING THIS ANNUAL REPORT

This annual report consists of a series of financial statements. Fire District No. 1 of the Township of South Brunswick's basic financial statements is comprised of three components: district-wide financial statements; fund financial statements; and notes to the basic financial statements.

Reporting on the District as a Whole

Our analysis of the District as a whole begins on page 8. District-wide financial statements are provided to give the reader a broad overview of the District's financial position and its financial activity for the year. It is presented in a format similar to the private sector to give the reader a familiar point of reference.

The Statement of Net Position presents information on all the assets and liabilities of Fire District No. 1 of the Township of South Brunswick. The difference between the two is reported as the District's Net Position. Significant increases or decreases in the District's Net Position can be an indication of the financial health of the District.

The Statement of Activities presents financial information about activities that result in the District's Net Position increasing or decreasing during the year. Financial activities are recorded when the transactions occur rather than when the cash is received or paid out. As a result, there could be activities that result in cash flow in a future period.

The district-wide financial statements report on the financial data by function. Fire District No. 1 of the Township of South Brunswick has two basic functions: activities that are supported by property taxes; and activities supported by other governmental activities. Fire District No. 1 of the Township of South Brunswick provides firefighting services to the citizens of South Brunswick Township.

Fund Financial Statements

A fund is a grouping of related accounts that is used to maintain control over resources that have been segregated for specific activities or objectives. Like other state and local governments, Fire District No. 1 of the Township of South Brunswick uses fund accounting to document compliance with finance-related legal matters. Fire District No. 1 of the Township of South Brunswick has two types of fund groups, and that is governmental funds and fiduciary funds.

Governmental Funds

Fire District No. 1 of the Township of South Brunswick's activities are all reported in governmental funds. These funds record the flow of cash in and out of the District during the period and the balances remaining at year end for future periods. The modified accrual basis of accounting is utilized for reporting purposes. This method of accounting measures cash and all other financial assets that can be converted to cash. The governmental fund statements provide a detailed short-term view of the District's general government operations and the basic services that it provides. Governmental fund information helps you determine whether there are more or fewer financial resources that can be spent in the near future to finance the District's services.

Fire District No. 1 of the Township of South Brunswick maintains three separate government funds. Information is presented in the governmental fund balance sheet and in the governmental fund statement of revenues, expenditures, and changes in fund balance for the general fund, capital projects fund and debt service fund.

The relationship (or differences) between governmental activities (reported in the Statement of Net Position and the Statement of Activities) and governmental funds is described in a reconciliation at the bottom of the fund financial statements.

As required by N.J.S.A. 40A:14:78-3, Fire District No. 1 of the Township of South Brunswick adopts an annual budget which is voted on by the legal voters of the district on the third Saturday in February. Budgetary comparison schedules have been prepared to document compliance with budgetary requirements.

Fiduciary Funds

Fiduciary funds are used to account for assets held by the District on behalf of outside third parties, or other funds within the District. There is one fiduciary fund in the District. The fiduciary fund is the Length of Service Award Program (LOSAP). LOSAP is an annuity program for the volunteer firefighters and the fund is used to hold the funds in reserve until the actuary determines the amount to be invested for each volunteer (see Note 7).

Notes to Financial Statements

The notes to the financial statements provide additional information that is essential to a full understanding of the data provided in the district-wide and fund financial statements. The notes to the financial statements are an integral part of the financial statements.

DISTRICT-WIDE FINANCIAL ANALYSIS

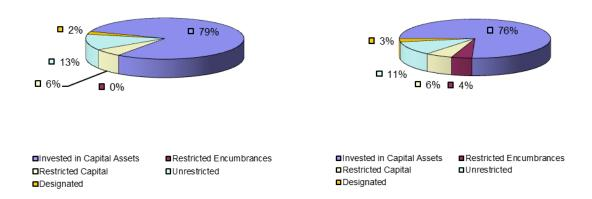
Fire District No. 1 of the Township of South Brunswick's Net Position is a useful indicator of the District's financial condition. At the end of 2015 the District's assets exceeded the liabilities by approximately \$2.75 million. The largest portion of Fire District No. 1 of the Township of South Brunswick's Net Position (79%) is its investment in capital assets. The District uses these assets to provide fire-fighting services to the community; consequently, these assets are not available for future spending.

Statement of Net Position

FIRE DISTRICT NO. 1 OF THE TOWNSHIP OF SOUTH BRUNSWICK NET POSITION DECEMBER 31, 2015

		2015	-	2014	\$ Increase (Decrease)	% Increase (Decrease)
Current and Other Assets	\$	619,805	\$	743,241	(123,436)	-16.61%
Capital Assets	_	2,637,163		2,722,303	(85,140)	-3.13%
Total Assets	F	3,256,968	•	3,465,544	(208,576)	-6.02%
Total Liabilities		503,221		730,301	(227,080)	-31.09%
Net Position	\$	2,753,747	\$	2,735,243	18,504	0.68%
Analysis of Net Position					\$ Increase	% Increase
		2015		2014	(Decrease)	(Decrease)
Invested in Capital Assets	\$	2,184,961	\$	2,068,755	116,206	5.62%
Restricted Net Position:						
Capital		161,872		159,123	2,749	1.73%
For Subsequent Year's						
Expenditures - Capital		_		120,000	(120,000)	100.00%
Unrestricted Net Position:						
Undesignated		344,684		311,275	33,409	10.73%
For Subsequent Year's						
Expenditures		62,230		76,090	(13,860)	-18.22%
Total Net Position	\$	2,753,747	\$	2,735,243	18,504	0.68%

2015 Net Position 2014 Net Position



The Net Position of Fire District No. 1 of the Township of South Brunswick increased approximately \$20,000 during the 2015 period. This increase was due primarily to the District's expenditures exceeding revenues by approximately \$20,000.

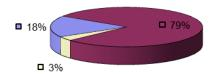
Governmental Activities

The Statement of Activities shows the cost of the governmental activities program services and the charges for services and grants offsetting these costs. A summary of these activities follows:

Expenses:			\$ Increase	% Increase
	 2015	 2014	(Decrease)	(Decrease)
Program Expenses	\$ 27,372	\$ 32,926	(5,554)	-16.87%
Administrative Expenses	137,042	138,951	(1,909)	-1.37%
Cost of Operations and				
Maintenance	576,384	558,200	18,184	3.26%
Other Expenses	 41,725	39,648	2,077	5.24%
Total Program Expenses	\$ 782,523	\$ 769,725	12,798	1.66%

2015 Program Expenses

2014 Program Expenses





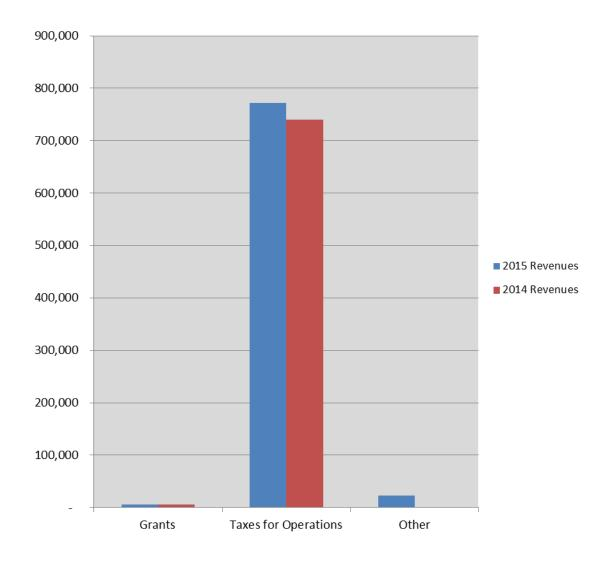
■Administrative ■Operations ■Expenses offset by Revenues

■Administrative ■Operations □Expenses offset by Revenues

	 2015	2014		\$ Increase (Decrease)	% Increase (Decrease)
General Revenues					
Property Taxes Levied					
for General Purposes	\$ 543,242	\$	509,296	33,946	6.67%
Property Taxes Levied					
for Debt Service	228,718		230,621	(1,903)	-0.83%
Miscellaneous Revenue	22,769		576	22,193	3852.95%
Operating Grant Revenue	 6,298		6,298	-	0.00%
Total General Revenues	 801,027		746,791	54,236	7.26%
Change in Net Position	18,504		(22,934)	41,438	-180.68%
Net Position, January 1	2,735,243		2,758,177	(22,934)	-0.83%
Net Position, December 31	\$ 2,753,747	\$	2,735,243	18,504	0.68%

Property tax revenue constituted 96.4% of the total governmental activities revenues received by Fire District No. 1 of the Township of South Brunswick in 2015. In 2014 the property tax revenue constituted 99.1% of total revenues.

The Cost of Operations & Maintenance was 73.7% and 72.5% of the District's total expenses in 2015 and 2014, respectively. Administration expenses equaled 17.5% and 18.1% of the total expenses in 2015 and 2014, respectively.



FINANCIAL ANALYSIS OF THE GOVERNMENT FUNDS

Fire District No. 1 of the Township of South Brunswick uses fund accounting to document compliance with finance-related legal requirements.

Government Fund

The primary objective of the District's governmental funds is to report on cash flows in and out during the period and the ending balances of the spendable resources. This information is useful to evaluate the performance of the District and to assess its future needs and available resources.

As of December 31, 2015, the combined balance of the governmental cash funds of Fire District No. 1 of the Township of South Brunswick was approximately \$571,700. This balance is (\$125,700) lower than last year's combined governmental funds balance. The decrease is due primarily to the net effect of deficit generated in the General and Capital funds.

The combined fund balance of the governmental funds of Fire District No. 1 of the Township of South Brunswick was a surplus of \$531,433. An amount of \$161,872 is restricted for capital, \$62,230 is assigned for subsequent year's expenditures, and \$307,331 is unassigned.

The general fund is the main operating fund of Fire District No. 1 of the Township of South Brunswick. At the end of 2015, the total fund balance of the general fund was \$369,561.

During 2015 the general fund balance of Fire District No. 1 of the Township of South Brunswick increased by approximately \$14,000.

At the end of 2015, the District had a capital projects fund balance of \$161,872. This was a decrease of approximately (\$117,200) from the previous year.

General Fund Budgetary Highlights

The original budget had a \$196,090 projected deficit. The District had total revenues in deficiency of expenditures of approximately (\$103,274) in 2015.

Administrative expenses were approximately \$13,400 less than projected in 2015. Operating expenses were approximately \$43,700 less than projected in 2015.

CAPITAL ASSETS AND DEBT ADMINISTRATION

Capital Assets

As of December 31, 2015 Fire District No. 1 of the Township of South Brunswick had invested in capital assets for government activities approximately \$2,640,000 (net of accumulated depreciation). Capital assets consist of fire apparatus, fire equipment, and office equipment. They purchased approximately \$117,300 of trucks and rigs in 2015.

FIRE DISTRICT NO. 1 OF THE TOWNSHIP OF SOUTH BRUNSWICK CAPITAL ASSETS (NET OF ACCUMULATED DEPRECIATION) DECEMBER 31, 2015

				\$ Increase	% Increase
	 2015	2014		2014 (Decrease)	
Governmental Activities:					
Apparatus and Vehicles	\$ 2,728,119	\$	2,610,868	117,251	4.49%
Equipment	620,991		661,764	(40,773)	-6.16%
Building and Improvements	 1,578,315		1,578,315	-	0.00%
Totals at Historical Cost	4,927,425		4,850,947	76,478	1.58%
Less: Accumulated Depreciation:					
Apparatus and Vehicles	(1,120,849)		(978,274)	(142,575)	14.57%
Equipment	(596,377)		(616,793)	20,416	-3.31%
Building and Improvements	(573,035)		(533,577)	(39,458)	7.39%
Total accumulated depreciation	 (2,290,262)		(2,128,644)	(161,618)	7.59%
Total capital assets being depreciated					
net of accumulated depreciation	\$ 2,637,163	\$	2,722,303	(85,140)	-3.13%

Long-Term Obligations

The Fire District No. 1 of the Township of South Brunswick had an outstanding bond totaling \$95,000 in 2015. Additionally, the District had capital leases outstanding in the amount of \$357,202 in 2015. No new debt is anticipated for 2016.

ECONOMIC FACTORS AND NEXT YEARS BUDGET

In 2015, Fire District No. 1 of the Township of South Brunswick was able to cover all its appropriations through the fire tax levy and other revenues. The 2015 budget reflects a deficit of \$196,090 which is covered through utilization of accumulated funds.

Fire District No. 1 of the Township of South Brunswick adopted their 2016 budget on January 11, 2016. The 2016 budget reflects a 2.8% increase in the tax levy since 2015. The 2016 budget reflects a deficit of \$62,230 which is covered through utilization of accumulated funds.

REQUESTS FOR INFORMATION

The District's financial report is designed to provide users of the financial statements with a general overview of the District's finances and to show the District's accountability for the money it receives. The financial statements of the District are a matter of public record and may be examined at 125 New Road, Kendall Park, New Jersey during the District's business hours.

FIRE DISTRICT NO. 1 OF THE TOWNSHIP OF SOUTH BRUNSWICK Statement of Net Position December 31, 2015

	Governmental Activities
	Total
Assets:	
Current assets:	
Cash and cash equivalents	\$ 571,748
Prepaid insurance	48,057
Total current assets	619,805
Capital assets (net of depreciation)	2,637,163
Total assets	3,256,968
Liabilities:	
Current liabilities:	
Accounts payable	40,315
Accrued interest payable	10,704
Bonds payable	95,000
Capital lease payable	111,346
Total current liabilities	257,365
Noncurrent liabilities:	
Capital lease payable	245,856
Total noncurrent liabilities	245,856
Total liabilities	503,221
Net position:	
Net investment in capital assets	2,184,961
Restricted net position:	
Capital	161,872
Unrestricted net position:	
Undesignated	344,684
Designated for subsequent year's expenditures	62,230
Total net position	\$ 2,753,747

FIRE DISTRICT NO. 1 OF THE TOWNSHIP OF SOUTH BRUNSWICK Statement of Activities For the year ended December 31, 2015

					Govern	nmental Activities
	Expenses		Charges for Services			Total
Government activities:						
Operation appropriations:						
Administration	\$	137,042	\$	-	\$	137,042
Costs of operations and maintenance		576,384		-		576,384
Operating appropriations offset with revenues		27,372		-		27,372
Length of service award contribution		41,725				41,725
Total government activities		782,523				782,523
General revenues:						
Miscellaneous revenue						22,769
Operating grant revenues						6,298
Amount raised by taxation						771,960
Total general revenues						801,027
Change in net position						18,504
Net position, January 1,						2,735,243
Net position, December 31					\$	2,753,747

Governmental Funds Balance Sheet December 31, 2015

	Gei	neral Fund		Capital jects Fund		Debt ice Fund		Totals
Assets:								
Current assets: Cash and cash equivalents	\$	134,590	\$	437,158	\$		\$	571,748
Other receivable	Ф	275,286	φ	437,136	Φ	-	Φ	275,286
Total assets	\$	409,876	\$	437,158	\$	-	\$	847,034
Liabilities, equity and other credits: Accounts payable	\$	40,315	\$		\$		\$	40,315
Other payable	Ψ	-	Ψ	275,286	Ψ	-	Ψ	275,286
Total liabilities		40,315		275,286		-		315,601
Fund balances:								
Restricted for:								
Capital		-		161,872		-		161,872
Assigned for:		62.22 0						<2.220
For subsequent year's expenditures Unassigned, reported in:		62,230		-		-		62,230
General fund		307,331		-		_		307,331
Total fund balance		369,561		161,872		-		531,433
Total liabilities and fund balance	\$	409,876	\$	437,158	\$	-		
Amounts reported for governmental activities in the statement of net position (A-1) are different because:								
Prepaid insurance is reported in governmental funds as expenditures. However, in the statement of net position, the cost of those assets is expensed over the term of the policy as insurance expense.								48,057
Capital assets used in governmental activities are not financial resources and therefore are not reported in the funds. The cost of the assets is \$4,927,425 and the accumulated depreciation is								
\$2,290,262.								2,637,163
Accrued interest not recorded in current financial statements.								(10,704)
Long-term liabilities, including bonds payable, are not due and payable in the current period and are								
therefore not reported as liabilities in the funds.								(452,202)
Net position of governmental activities							\$	2,753,747

Governmental Funds

Statement of Revenues, Expenditures and Changes in Fund Balance For the year ended December 31, 2015

	<u>Gen</u>	eral Fund		pital cts Fund	Debt ice Fund	Totals
Revenues:					 	
Miscellaneous anticipated revenue:						
Investment income	\$	448	\$	-	\$ -	\$ 448
Other revenue		22,321		-	 	 22,321
Total miscellaneous revenues		22,769		-	 -	 22,769
Operating grant revenues:						
Supplemental fire service act		6,298		-	 	 6,298
Total operating grant revenue		6,298		-	 -	 6,298
Total revenues		29,067		-	 	 29,067
Amount raised by taxation to support						
district budget		543,242		-	 228,718	 771,960
Total anticipated revenues		572,309		-	 228,718	 801,027
Expenditures:						
Operating appropriations:						
Administration:						
Salaries and wages		117,470		-	-	117,470
Fringe benefits		1,669		-	-	1,669
Other expenditures:						
Professional fees		10,844		-	-	10,844
Elections		102		-	-	102
Medical services		3,330		-	-	3,330
Membership dues/software/subscriptions		306		-	-	306
Office supplies		2,298		-	-	2,298
Advertising		1,023	-	-	 	 1,023
Total administration		137,042		-	 	 137,042

Governmental Funds

Statement of Revenues, Expenditures and Changes in Fund Balance For the year ended December 31, 2015

Cost of operations and maintenance: Other expenditures: 131,500 - - 131,500 Fire protection services 30,000 - - 30,000 Insurance 74,632 - - 74,632 Incentive program 11,948 - - 26,421 Communication costs 11,452 - - 3,839 Fire prevention program 3,839 - - 3,839 Travel 8,088 - - 8,088 Training and education 3,690 - - 2,160 Equipment maintenance and repairs 35,278 - - 3,690 Firefighter fitness 2,160 - - 2,160 Equipment maintenance and repairs 35,278 - - 3,578 Firefighting supplies 1,589 - - 1,589 Support services - EMS 5,000 - - 5,000 Bank service harges 1,169 - -		Gen	eral Fund	Capital Projects Fund	Debt Service Fund	Totals
Fire protection services 131,500 - - 131,500 Fire marshal services 30,000 - - 30,000 Insurance 74,632 - - 74,632 Incentive program 11,948 - - 26,421 Communication costs 11,452 - - 11,452 Fire prevention program 3,839 - - 3,839 Travel 8,038 - - 8,038 Training and education 3,690 - - 3,690 Firefighter fitness 2,160 - - 2,160 Equipment maintenance and repairs 35,278 - - 3,690 Firefighting supplies 1,589 - - 3,690 Firefighting supplies 1,589 - - 3,690 Support services - EMS 5,000 - - 5,000 Bank service charges 1,169 - - 1,169 Ladder/box testing 3,4	Cost of operations and maintenance:			·	_	
Fire marshal services	Other expenditures:					
Insurance 74,632 - 74,632 Incentive program 11,948 - - 11,948 Sub station 26,421 - - 26,421 Communication costs 11,452 - - 11,452 Fire prevention program 3,839 - - 3,839 Travel 8,038 - - 8,038 Training and education 3,690 - - 2,160 Equipment maintenance and repairs 35,278 - - 2,160 Equipment maintenance and repairs 35,278 - - 35,278 Firefighting supplies 1,589 - - 1,589 Support services - EMS 5,000 - - 5,000 Bank service charges 1,169 - - 1,169 Ladder/hose testing 3,475 - - 3,475 Public relations 1,160 - - 1,160 Maintenance agreements 1,749 - </td <td>Fire protection services</td> <td></td> <td>131,500</td> <td>-</td> <td>-</td> <td>131,500</td>	Fire protection services		131,500	-	-	131,500
Incentive program	Fire marshal services		30,000	-	-	30,000
Sub station 26,421 - - 26,421 Communication costs 11,452 - - 11,452 Fire prevention program 3,839 - - 3,839 Travel 8,038 - - 8,038 Training and education 3,690 - - 2,690 Firefighter fitness 2,160 - - 2,169 Equipment maintenance and repairs 35,278 - - 35,278 Firefighting supplies 1,589 - - 1,589 Support services - EMS 5,000 - - 5,000 Bank service charges 1,169 - - 1,169 Ladder/hose testing 3,475 - - 1,160 Ladder/hose testing 3,475 - - 1,160 Maintenance agreements 1,160 - - 1,1749 Other non-bondable assets 26,465 - - 379,565 Total cost of operations and maintenan	Insurance		74,632	-	-	74,632
Communication costs 11,452 - - 11,452 Fire prevention program 3,839 - - 8,038 Travel 8,038 - - 3,690 Firefighter fitness 2,160 - - 2,160 Equipment maintenance and repairs 35,278 - - 35,278 Firefighting supplies 1,589 - - 1,589 Support services - EMS 5,000 - - 5,000 Bank service charges 1,169 - - 1,169 Ladder/hose testing 3,475 - - 3,475 Public relations 1,160 - - 1,160 Maintenance agreements 1,749 - - 26,465 Total cost of operations and maintenance 379,565 - 379,565 Length of service award program 41,725 - - 41,725 Capital appropriations - 117,251 - 117,251 Debt service for cap	Incentive program		11,948	-	-	11,948
Fire prevention program 3,839 - - 3,839 Travel 8,038 - - 8,038 Training and education 3,690 - - 3,690 Firefighter fitness 2,160 - - 2,160 Equipment maintenance and repairs 35,278 - - 35,278 Firefighting supplies 1,589 - - 1,589 Support services - EMS 5,000 - - 5,000 Bank service charges 1,169 - - 1,169 Ladder/hose testing 3,475 - - 3,475 Public relations 1,160 - - 1,160 Maintenance agreements 1,749 - - 1,749 Other non-bondable assets 26,465 - - 26,465 Total cost of operations and maintenance 379,565 - - 379,565 Length of service award program 41,725 - - 117,251 <td< td=""><td>Sub station</td><td></td><td>26,421</td><td>-</td><td>-</td><td>26,421</td></td<>	Sub station		26,421	-	-	26,421
Travel 8,038 - - 8,038 Training and education 3,690 - - 3,690 Firefighter fitness 2,160 - - 2,160 Equipment maintenance and repairs 35,278 - - 35,278 Firefighting supplies 1,589 - - 1,589 Support services - EMS 5,000 - - 5,000 Bank service charges 1,169 - - 1,169 Ladder/hose testing 3,475 - - 3,475 Public relations 1,160 - - 1,749 Other non-bondable assets 26,465 - - 26,465 Total cost of operations and maintenance 379,565 - - 379,565 Length of service award program 41,725 - - 41,725 Capital appropriations - 117,251 - 117,251 Debt service for capital appropriations: - - 0,000 0,000	Communication costs		11,452	-	-	11,452
Training and education 3,690 - - 3,690 Firefighter fitness 2,160 - - 2,160 Equipment maintenance and repairs 35,278 - - 35,278 Firefighting supplies 1,589 - - 1,589 Support services - EMS 5,000 - - 5,000 Bank service charges 1,169 - - 1,169 Ladder/hose testing 3,475 - - 3,475 Public relations 1,160 - - 1,160 Maintenance agreements 1,749 - - 1,749 Other non-bondable assets 26,465 - - 379,565 Total cost of operations and maintenance 379,565 - - 379,565 Length of service award program 41,725 - - 117,251 Capital appropriations - 117,251 - 117,251 Debt service for capital appropriations: - - 90,000 90	Fire prevention program		3,839	-	-	3,839
Firefighter fitness 2,160 - - 2,160 Equipment maintenance and repairs 35,278 - - 35,278 Firefighting supplies 1,589 - - 1,589 Support services - EMS 5,000 - - 5,000 Bank service charges 1,169 - - 1,169 Ladder/hose testing 3,475 - - 3,475 Public relations 1,160 - - 1,160 Maintenance agreements 1,749 - - 1,749 Other non-bondable assets 26,465 - - 379,565 Total cost of operations and maintenance 379,565 - - 379,565 Length of service award program 41,725 - - 41,725 Capital appropriations - 117,251 - 117,251 Debt service for capital appropriations: - - 90,000 90,000 Interest on bonds - - 90,000 90,000	Travel		8,038	-	-	8,038
Equipment maintenance and repairs 35,278 - - 35,278 Firefighting supplies 1,589 - - 1,580 Support services - EMS 5,000 - - 5,000 Bank service charges 1,169 - - 1,169 Ladder/hose testing 3,475 - - 3,475 Public relations 1,160 - - 1,160 Maintenance agreements 1,749 - - 1,749 Other non-bondable assets 26,465 - - 26,465 Total cost of operations and maintenance 379,565 - - 379,565 Length of service award program 41,725 - - 41,725 Capital appropriations - 117,251 - 117,251 Debt service for capital appropriations: - 117,251 - 117,251 Debt service for capital appropriations: - - 90,000 90,000 Interest on bonds - - 11,488	Training and education		3,690	-	-	3,690
Firefighting supplies 1,589 - - 1,589 Support services - EMS 5,000 - - 5,000 Bank service charges 1,169 - - 1,169 Ladder/hose testing 3,475 - - 3,475 Public relations 1,160 - - 1,160 Maintenance agreements 1,749 - - 1,749 Other non-bondable assets 26,465 - - 26,465 Total cost of operations and maintenance 379,565 - - 379,565 Length of service award program 41,725 - - 41,725 Capital appropriations - 117,251 - 117,251 Debt service for capital appropriations: - 117,251 - 117,251 Debt service for capital appropriations: - - 90,000 90,000 Interest on bonds - - 90,000 90,000 Interest on capital leases - - 11,488	Firefighter fitness		2,160	-	-	2,160
Support services - EMS 5,000 - - 5,000 Bank service charges 1,169 - - 1,169 Ladder/hose testing 3,475 - - 3,475 Public relations 1,160 - - 1,160 Maintenance agreements 1,749 - - 1,749 Other non-bondable assets 26,465 - - 26,465 Total cost of operations and maintenance 379,565 - - 41,725 Length of service award program 41,725 - - 41,725 Capital appropriations - 117,251 - 117,251 Debt service for capital appropriations: - 117,251 - 117,251 Debt service for capital appropriations: - - 90,000 90,000 Interest on bonds - - 11,488 11,488 Capital leases - - 111,346 111,346 Interest on capital leases - - 228,718	Equipment maintenance and repairs		35,278	-	-	35,278
Bank service charges 1,169 - - 1,169 Ladder/hose testing 3,475 - - 3,475 Public relations 1,160 - - 1,160 Maintenance agreements 1,749 - - 1,749 Other non-bondable assets 26,465 - - 26,465 Total cost of operations and maintenance 379,565 - - 379,565 Length of service award program 41,725 - - 41,725 Capital appropriations - 117,251 - 117,251 Debt service for capital appropriations: - 117,251 - 117,251 Debt service for capital appropriations: - - 90,000 90,000 Interest on bonds - - 90,000 90,000 Interest on capital leases - - 111,346 111,346 Interest on capital leases - - 15,884 15,884 Total debt service for capital appropriations - <t< td=""><td>Firefighting supplies</td><td></td><td>1,589</td><td>-</td><td>-</td><td>1,589</td></t<>	Firefighting supplies		1,589	-	-	1,589
Ladder/hose testing 3,475 - - 3,475 Public relations 1,160 - - 1,160 Maintenance agreements 1,749 - - 1,749 Other non-bondable assets 26,465 - - 26,465 Total cost of operations and maintenance 379,565 - - 379,565 Length of service award program 41,725 - - 41,725 Capital appropriations - 117,251 - 117,251 Debt service for capital appropriations: - 117,251 - 117,251 Debt service for capital appropriations: - - 90,000 90,000 Interest on bonds - - 11,488 11,488 Capital leases - - 111,346 111,346 Interest on capital leases - - 15,884 15,884 Total debt service for capital appropriations - - - 228,718 228,718 Total governmental expenditures	Support services - EMS		5,000	-	-	5,000
Public relations 1,160 - - 1,160 Maintenance agreements 1,749 - - 1,749 Other non-bondable assets 26,465 - - 26,465 Total cost of operations and maintenance 379,565 - - 379,565 Length of service award program 41,725 - - 41,725 Capital appropriations - 117,251 - 117,251 Debt service for capital appropriations: - 117,251 - 117,251 Debt service for capital appropriations: - - 90,000 90,000 Interest on bonds - - 11,488 11,488 Capital leases - - 111,346 111,346 Interest on capital leases - - 15,884 15,884 Total debt service for capital appropriations - - 228,718 228,718 Total governmental expenditures 558,332 117,251 28,718 904,301 Excess (deficiency) of revenues unde	Bank service charges		1,169	-	-	1,169
Maintenance agreements 1,749 - - 1,749 Other non-bondable assets 26,465 - - 26,465 Total cost of operations and maintenance 379,565 - - 379,565 Length of service award program 41,725 - - 41,725 Capital appropriations - 117,251 - 117,251 Debt service for capital appropriations: - 117,251 - 117,251 Bond principal service for capital appropriations: - - 90,000 90,000 Interest on bonds - - 11,488 11,488 Capital leases - - 111,346 111,346 Interest on capital leases - - 15,884 15,884 Total debt service for capital appropriations - - 228,718 228,718 Total governmental expenditures 558,332 117,251 228,718 904,301 Excess (deficiency) of revenues under (over) expenditures 13,977 (117,251) - (103,274)	Ladder/hose testing		3,475	-	-	3,475
Other non-bondable assets 26,465 - - 26,465 Total cost of operations and maintenance 379,565 - - 379,565 Length of service award program 41,725 - - 41,725 Capital appropriations - 117,251 - 117,251 Debt service for capital appropriations: - - 90,000 90,000 Interest on bonds - - 11,488 11,488 Capital leases - - 111,346 111,346 Interest on capital leases - - 15,884 15,884 Total debt service for capital appropriations - - 228,718 228,718 Total governmental expenditures 558,332 117,251 228,718 904,301 Excess (deficiency) of revenues under (over) expenditures 13,977 (117,251) - (103,274) Fund balance, January 1 355,584 279,123 - 634,707	Public relations		1,160	-	-	1,160
Total cost of operations and maintenance 379,565 - - 379,565 Length of service award program 41,725 - - 41,725 Capital appropriations - 117,251 - 117,251 Debt service for capital appropriations: - 117,251 - 117,251 Bond principal Interest on bonds - - 90,000 90,000 Interest on bonds - - 11,488 11,488 Capital leases - - 111,346 111,346 Interest on capital leases - - 15,884 15,884 Total debt service for capital appropriations - - 228,718 228,718 Total governmental expenditures 558,332 117,251 228,718 904,301 Excess (deficiency) of revenues under (over) expenditures 13,977 (117,251) - (103,274) Fund balance, January 1 355,584 279,123 - 634,707	Maintenance agreements		1,749	-	-	1,749
Length of service award program 41,725 - - 41,725 Capital appropriations - 117,251 - 117,251 Debt service for capital appropriations: - - 90,000 90,000 Interest on bonds - - 11,488 11,488 Capital leases - - 111,346 111,346 Interest on capital leases - - 15,884 15,884 Total debt service for capital appropriations - - 228,718 228,718 Total governmental expenditures 558,332 117,251 228,718 904,301 Excess (deficiency) of revenues under (over) expenditures 13,977 (117,251) - (103,274) Fund balance, January 1 355,584 279,123 - 634,707	Other non-bondable assets		26,465			26,465
Capital appropriations - 117,251 - 117,251 Debt service for capital appropriations: - - 90,000 90,000 Interest on bonds - - 11,488 11,488 Capital leases - - 111,346 111,346 Interest on capital leases - - 15,884 15,884 Total debt service for capital appropriations - - 228,718 228,718 Total governmental expenditures 558,332 117,251 228,718 904,301 Excess (deficiency) of revenues under (over) expenditures 13,977 (117,251) - (103,274) Fund balance, January 1 355,584 279,123 - 634,707	Total cost of operations and maintenance		379,565			379,565
Debt service for capital appropriations: Bond principal - - 90,000 90,000 Interest on bonds - - 11,488 11,488 Capital leases - - 111,346 111,346 Interest on capital leases - - 15,884 15,884 Total debt service for capital appropriations - - 228,718 228,718 Total governmental expenditures 558,332 117,251 228,718 904,301 Excess (deficiency) of revenues under (over) expenditures 13,977 (117,251) - (103,274) Fund balance, January 1 355,584 279,123 - 634,707	Length of service award program		41,725			41,725
Bond principal - - 90,000 90,000 Interest on bonds - - 11,488 11,488 Capital leases - - 111,346 111,346 Interest on capital leases - - 15,884 15,884 Total debt service for capital appropriations - - 228,718 228,718 Total governmental expenditures 558,332 117,251 228,718 904,301 Excess (deficiency) of revenues under (over) expenditures 13,977 (117,251) - (103,274) Fund balance, January 1 355,584 279,123 - 634,707	Capital appropriations			117,251		117,251
Interest on bonds - - 11,488 11,488 Capital leases - - 111,346 111,346 Interest on capital leases - - - 15,884 15,884 Total debt service for capital appropriations - - - 228,718 228,718 Total governmental expenditures 558,332 117,251 228,718 904,301 Excess (deficiency) of revenues under (over) expenditures 13,977 (117,251) - (103,274) Fund balance, January 1 355,584 279,123 - 634,707						
Capital leases - - 111,346 111,346 Interest on capital leases - - - 15,884 15,884 Total debt service for capital appropriations - - - 228,718 228,718 Total governmental expenditures 558,332 117,251 228,718 904,301 Excess (deficiency) of revenues under (over) expenditures 13,977 (117,251) - (103,274) Fund balance, January 1 355,584 279,123 - 634,707			-	-	,	
Interest on capital leases - - 15,884 15,884 Total debt service for capital appropriations - - - 228,718 228,718 Total governmental expenditures 558,332 117,251 228,718 904,301 Excess (deficiency) of revenues under (over) expenditures 13,977 (117,251) - (103,274) Fund balance, January 1 355,584 279,123 - 634,707			-	-		
Total debt service for capital appropriations - - 228,718 228,718 Total governmental expenditures 558,332 117,251 228,718 904,301 Excess (deficiency) of revenues under (over) expenditures 13,977 (117,251) - (103,274) Fund balance, January 1 355,584 279,123 - 634,707			-	-		
Total governmental expenditures 558,332 117,251 228,718 904,301 Excess (deficiency) of revenues under (over) expenditures 13,977 (117,251) - (103,274) Fund balance, January 1 355,584 279,123 - 634,707	Interest on capital leases				15,884	15,884
Excess (deficiency) of revenues under (over) expenditures 13,977 (117,251) - (103,274) Fund balance, January 1 355,584 279,123 - 634,707	Total debt service for capital appropriations				228,718	228,718
under (over) expenditures 13,977 (117,251) - (103,274) Fund balance, January 1 355,584 279,123 - 634,707	Total governmental expenditures		558,332	117,251	228,718	904,301
			13,977	(117,251)	<u> </u>	(103,274)
	Fund balance, January 1		355,584	279,123	-	634,707
	•	\$			\$ -	

Reconciliation of the Statement of Revenues, Expenditures and Changes in Fund Balance in the Governmental Funds to the Statement of Activities December 31, 2015

Total net changes in Fund Balance-Governmental Funds (B-2)		\$ (103,274)
Amounts reported for governmental activities in the statement of activities (A-2) are different because:		
Capital Outlays are reported in governmental funds as expenditures. However, in the statement of activities, the cost of those assets is allocated over their estimated useful lives as depreciation expense. Capital Outlays-General Fund Capital Outlays-Capital Fund Depreciation Expense	3,450 117,251 (205,841)	(85,140)
Prepaid insurance is reported in governmental funds as expenditures. However, in the statement of net position, the cost of those assets is expensed over the term of the policy as insurance expense. Prior year	(45,821)	
Current year	48,057	2,236
Repayment of bond principal is an expenditure in the governmental funds, but the repayment reduces long-term liabilities in the statement of net position and is not reported in the statement of activities.		90,000
Repayment of capital lease principal is an expenditure in the governmental funds, but the repayment reduces long-term liabilities in the statement of net position and is not reported in the statement of activities.		111,346
Accrual of interest on capital leases is not an expenditure in the governmental funds, but the adjustment is charged to expense and is reported in the statement of activities.		
Prior year Current year	14,040 (10,704)	
<u> </u>	<u> </u>	 3,336
Change in net position of governmental activities		\$ 18,504

Fiduciary Funds Statement of Net Position December 31, 2015

	Ser	ength of vice Award Program	Totals		
Assets:					
Investments	\$	576,247	\$	576,247	
Total assets		576,247		576,247	
Net position:					
Reserved:					
For Length of Service Award Program		576,247		576,247	
Total net position	\$	576,247	\$	576,247	

Fiduciary Funds

Statement of Changes in Net Position For the year ended December 31, 2015

	Serv	ength of ice Award <u>rogram</u>	Totals
Revenues and other financing sources:	_		
District contributions	\$	41,725	\$ 41,725
Total contributions		41,725	 41,725
Investment income:			
Net appreciation/(depreciation) in fair value of investments		(12,473)	 (12,473)
Total investment income		(12,473)	 (12,473)
Total revenues and other financing sources		29,252	29,252
Expenditures:			
Refund to District for termination of non-vested members		18,316	18,316
Administrative expenses		925	 925
Total expenditures		19,241	 19,241
Excess of revenues and other			
financing sources over expenditures		10,011	10,011
Net position, January 1		566,236	 566,236
Net position, December 31	\$	576,247	\$ 576,247

Notes to Financial Statements For the year ended December 31, 2015

NOTE 1: GENERAL INFORMATION

A. Description of Reporting Entity

Fire District No. 1 of the Township of South Brunswick is a political subdivision of the Township of South Brunswick, County of Middlesex, State of New Jersey. A board of five commissioners oversees all of the operations of the Fire District. The length of each commissioner's term is three years with the annual election held the third Saturday of February.

Fire Districts are governed by the N.J.S.A. 40A: 14-70 et al. and are taxing authorities charged with the responsibility of providing the resources necessary to provide fire fighting services to the residents within its territorial location.

Fire District No. 1 of the Township of South Brunswick is not a component unit of any other financial reporting entity nor does the Fire District have any component units to be presented in accordance with Governmental Accounting Standards Board Statement No. 14.

B. District Officials

The District is governed by a board of five commissioners. The following were in office at December 31, 2015:

<u>Officials</u>	Term Expires <u>March</u>
Sarah Berezansky	2018
Richard Josephson	2016
Kris Olson	2018
William Orchard	2017
Arthur Tarnowski	2016

C. Accounting Records

The official accounting records of the Fire District No. 1 of the Township of South Brunswick are maintained in the office of the District.

D. Minutes

Minutes were recorded for meetings and contained approvals for disbursements.

E. Component Units

The primary criterion for including activities within the District's reporting entity, as set forth in Section 2100 of the GASB *Codification of Governmental Accounting and Financial Reporting Standards*, is whether:

• the organization is legally separate (can sue or be sued in their own name)

Notes to Financial Statements (continued) For the year ended December 31, 2015

NOTE 1: GENERAL INFORMATION (continued)

E. Component Units (continued)

- the District holds the corporate powers of the organization
- the District appoints a voting majority of the organization's board
- the District is able to impose its will on the organization
- the organization has the potential to impose a financial benefit/burden on the District
- there is a fiscal dependency by the organization on the District

Based on the aforementioned criteria, the District has no component units.

NOTE 2: SUMMARY OF SIGNIFICANT ACCOUNTING POLICIES

A. Basis of Presentation

The financial statements of the Fire District conform to generally accepted accounting principles (GAAP) applicable to governmental funds of state and local governments in accordance with the provisions of N.J.A.C. 5:31-7-1. The Governmental Accounting Standards Board (GASB) is the accepted standard-setting body for establishing governmental accounting and financial reporting principles. The more significant of the District's accounting policies are described below.

The basic financial statements report using the economic resources measurement focus and the accrual basis of accounting generally includes the reclassification or elimination of internal activity (between or within funds). Fiduciary fund financial statements also report using the same focus. Revenues are recorded when earned and expenses are recorded when the liability is incurred, regardless of the timing of the related cash flows. The tax revenues are recognized in the year for which they are levied (see Note 2 N) while grants are recognized when grantor eligibility requirements are met.

Governmental fund financial statements report using the current financial resources measurement focus and the modified accrual basis of accounting. Revenues are recognized when they are both measurable and available. Available means collectible within the current period or soon thereafter, within 60 days of the end of the fiscal year. Expenditures are recorded when the related fund liability is incurred.

B. Fund Accounting

The accounts of the district are maintained in accordance with the principles of fund accounting to ensure observance of limitations and restrictions on the resources available. The principles of fund accounting require that resources be classified for accounting and reporting purposes into funds or account groups in accordance with activities or objectives specified for the resources. Each fund is a separate accounting entity with a self-balancing set of accounts. An account group, on the other hand, is a financial reporting device designed to provide accountability for certain assets and liabilities that are not recorded in the funds because they do not directly affect net expendable available financial resources. Funds are classified into three categories: governmental, proprietary and fiduciary. Each category, in turn is divided into separate "fund types."

Notes to Financial Statements (continued) For the year ended December 31, 2015

NOTE 2: SUMMARY OF SIGNIFICANT ACCOUNTING POLICIES (continued)

B. Fund Accounting (continued)

Governmental Funds:

General Fund

The General Fund is the general operating fund of the Fire District and is used to account for the inflows and outflows of financial resources. The acquisition of certain capital assets, such as fire fighting apparatus and equipment, is accounted for in the General Fund when it is responsible for the financing of such expenditures.

Capital Projects Fund

The Capital Projects Fund is used to account for financial resources to be used for the acquisition or construction of major capital facilities such as firehouses and fire fighting apparatus. Generally, the financial resources of the Capital Projects Fund are derived from the issuance of debt or by the reservation of fund balance, which must be authorized by the voters as a separate question of the ballot either during the annual election or at a special election.

Debt Service Fund

The Debt Service Fund is used to account for resources that will be used to service general long-term debt.

Fiduciary Funds:

Fiduciary funds are used to account for assets held by a governmental entity for other parties (either as trustee or as an agent) and that cannot be used to finance the governmental entity's own operating programs which includes private purpose trust funds and agency funds.

Trust and Agency Fund

The Trust and Agency Fund is used to account for assets held by the Fire District on behalf of outside parties, including other governments, or on behalf of other funds within the Fire District.

C. District Wide and Fund Financial Statements

District Wide Financial Statements

The district-wide financial statements (A-1 and A-2) report information of all of the nonfiduciary activities of the District. For the most part, the effect of interfund activity has been removed from these district-wide statements. District activities, which normally are supported by taxes and intergovernmental revenues, are reported separately from business-type activities, which rely to a significant extent on fees and charges for support. Individual funds are not displayed but the statements distinguish governmental activities as generally supported through taxes and user fees.

Notes to Financial Statements (continued) For the year ended December 31, 2015

NOTE 2: SUMMARY OF SIGNIFICANT ACCOUNTING POLICIES (continued)

C. District Wide and Fund Financial Statements (continued)

The statement of activities demonstrates the degree to which the direct expenses of a given function, segment or component unit are offset by program revenues. Direct expenses are those that are clearly identifiable with a specific function, segment, or component unit. Program revenues include charges to customers who purchase, use or directly benefit from goods or services provided by a given function, segment or component unit. Program revenues also include grants and contributions that are restricted to meeting the operational or capital requirements of a particular function, segment, or component unit. Taxes and other items not properly included among program revenues are reported instead as general revenues. The District does not allocate general government (indirect) expenses to other functions.

Net position is restricted when constraints placed on it is either externally imposed or imposed by constitutional provisions or enabling legislation. Internally imposed designations of resources are not presented as restricted net position. When both restricted and unrestricted resources are available for use, generally it is the District's policy to use restricted resources first, and then unrestricted resources as they are needed.

Separate financial statements are provided for governmental funds, proprietary funds, fiduciary funds and similar component units, and major component units. However, the fiduciary funds are not included in the district-wide statements. Major individual governmental funds and major individual enterprise funds are reported as separate columns in the fund financial statements.

The district-wide financial statements (A-1 and A-2) include the statement of net position and the statement of activities. These statements report financial information of the District as a whole excluding the fiduciary activities. All inter-fund activity, excluding the fiduciary funds, has been eliminated in the statement of activities. Individual funds are not displayed but the statements distinguish governmental activities as generally supported through taxes and user fees.

Fund Financial Statements

The fund financial statements provide detail of the governmental and fiduciary funds.

D. Basis of Accounting

The accounting and financial reporting treatment applied to a fund is determined by its measurement focus. All governmental funds and private purpose trust funds are accounted for using a current financial resources measurement focus. With this measurement focus, only current assets and current liabilities generally are included on the balance sheet. Operating statements of these funds present increases (i.e., revenues and other financing sources) and decreases (i.e., expenditures and other financing uses) in net position.

The modified accrual basis of accounting is used for measuring financial position and operating results of all governmental fund types, private purpose trust funds and agency funds. Under the modified accrual basis of accounting, revenues are recognized when they become both

Notes to Financial Statements (continued) For the year ended December 31, 2015

NOTE 2: SUMMARY OF SIGNIFICANT ACCOUNTING POLICIES (continued)

D. Basis of Accounting (continued)

measurable and available. "Measurable" means the amount of the transaction can be determined and "available" means collectible within the current period or soon enough thereafter to be used to pay liabilities of the current period. State equalization monies are recognized as revenue during the period in which they are appropriated. A one-year availability period is used for revenue recognition for all other governmental fund revenues. Expenditures are recognized in the accounting period in which the fund liability is incurred, except for principal and interest on general long-term debt which are recorded when due.

In its accounting and financial reporting, the Fire District No. 1 of the Township of South Brunswick follows the pronouncements of the Governmental Accounting Standards Board (GASB) and the pronouncements of the Financial Accounting Standards Board (FASB).

E. Budgets and Budgetary Accounting

The Fire District must adopt an annual budget in accordance with N.J.S.A. 40A: 14-78.1 et al.

The fire commissioners must introduce and adopt the annual budget no later than sixty days prior to the annual election. At introduction, the commissioners shall fix the time and place for a public hearing on the budget and must advertise the time and place at least ten days prior to the hearing in a newspaper having substantial circulation in the fire district. The public hearing must not be held less than twenty-eight days after the date the budget was introduced. After the hearing has been held, the fire commissioners may, by majority vote, adopt the budget.

Amendments may be made to the Fire District budget in accordance with N.J.S.A 40A: 14-78.3.

Subsequent to the adoption of the Fire District budget, the amount of money to be raised by taxation in support of the Fire District budget must appear on the ballot for the annual election for approval of the legal voters.

Fire Districts have a prescribed budgetary basis to demonstrate legal compliance. However, budgets are adopted on principally the same basis of accounting utilized for the preparation of the Fire Districts general-purpose financial statements.

F. Encumbrances

Under encumbrance accounting, purchase orders, contracts and other commitments for the expenditure of resources are recorded to reserve a portion of the applicable appropriation. Open encumbrances, other than in the special revenue fund, are reported as reservations of fund balances

Notes to Financial Statements (continued) For the year ended December 31, 2015

NOTE 2: SUMMARY OF SIGNIFICANT ACCOUNTING POLICIES (continued)

F. Encumbrances (continued)

at year-end as they do not constitute expenditures or liabilities but rather commitments related to unperformed contracts for goods and services.

Encumbered appropriations carry over into the next fiscal year. An entry will be made at the beginning of the next year to increase the appropriation reflected in the adopted budget by the outstanding encumbrance amounts as of the current year-end. There were no encumbrances as of December 31, 2015.

G. Cash and Cash Equivalents

Cash and cash equivalents include petty cash, change funds and cash in banks. All certificates of deposit are recorded as cash regardless of the date of maturity. Fire districts are required by N.J.S.A. 40A: 5-14 to deposit public funds in a bank or trust company having its place of business in the State of New Jersey organized under the laws of the United States or of the State of New Jersey or with the New Jersey Cash Management Fund. N.J.S.A. 40A: 5-15.1 provides a list of investments that may be purchased by fire districts.

N.J.S.A. 17:9-42 requires New Jersey governmental units to deposit public funds only in public depositories located in New Jersey, where the funds are secured in accordance with the provision of the Governmental Unit Deposit Protection Act ("GUDPA"). GUDPA was enacted in 1970 to protect governmental units from a loss of funds on deposit with a failed banking institution in the State of New Jersey.

Public funds are defined as the funds of any governmental unit. Public depositories include savings and loan institutions, banks (both State and National banks) and savings banks the deposits of which are federally insured. All public depositories must pledge collateral, having a market value of five percent of its average daily balance of collected public funds, to secure the deposits of governmental units. If a public depository fails, the collateral it has pledged, plus the collateral of all other public depositories, is available to pay the full amount of their deposits to the governmental units.

H. Prepaid Expenses

Prepaid expenses that benefit future periods are recorded as an expenditure during the year of purchase.

I. Debt Limitation

N.J.S.A.40A:14-84 governs procedures for the issuance of any debt related to such purchases. In summary, fire districts may purchase fire fighting apparatus, equipment, land and buildings to house such property in an amount not exceeding 5 mills on the dollar of the last assessed valuation of property within the district upon the approval of the legal voters. Debt may be issued up to \$60,000 or 2 percent of the assessed valuation of property, whichever is larger.

Notes to Financial Statements (continued) For the year ended December 31, 2015

NOTE 2: SUMMARY OF SIGNIFICANT ACCOUNTING POLICIES (continued)

J. Capital Assets

Capital assets, which include land, building, improvements and equipment, are reported in the Government-Wide Financial Statements. Capital assets are recorded at historical cost or estimated historical cost if actual cost is not available. Donated assets are valued at their estimated fair value on the date donated. The District has set capitalization thresholds for reporting capital assets of \$2,000.

Depreciation is recorded on the straight-line method (with no deprecation applied to the first year of acquisition) over the useful lives of the assets as follows:

Building and Improvements5 to 40 YearsEquipment5 to 15 YearsVehicles and Apparatus5 to 20 Years

K. Inventory, Materials and Supplies

The inventory on hand at any time is small. Accordingly, purchases are charged directly to fixed assets or to maintenance costs, as applicable.

L. Interfund Receivable/Payable

Interfund receivables and payables that arise from transactions between funds that are due within one year are recorded by all funds affected by such transactions in the periods in which the transaction is executed.

M. Revenues and Expenditures

Revenues are recorded when they are determined to be both available and measurable. Generally, fees and other non-tax revenues are recognized when qualifying expenditures are incurred.

Expenditures are recorded when the related liability is incurred, if measurable, except for unmatured interest on general long-term debt, which is recognized when due.

N. Fire District Taxes

Upon proper certification to the assessor of the municipality in which the Fire District is located, the assessor shall assess the amount of taxes to be realized in support of the Fire District's budget in the same manner as all other municipal taxes. The collector or treasurer of the municipality shall then pay over to the treasurer or custodian of funds of the Fire District the taxes assessed in accordance with the following schedule: on or before April 1, and amount equaling 21.25% of all monies assessed, on or before July 1, an amount equaling 22.5% of all monies assessed, on or before October 1, an amount equaling 25% of all monies assessed and on or before December 31 an amount equal to the difference between the total of all monies assessed and the total of monies previously paid over.

Notes to Financial Statements (continued) For the year ended December 31, 2015

NOTE 2: SUMMARY OF SIGNIFICANT ACCOUNTING POLICIES (continued)

O. Fund Equity

In accordance with Government Accounting Standards Board 54, Fund Balance Reporting and Governmental Fund Type Definitions, the Fire District No. 4 of the Township of Jackson classifies governmental fund balances as follows:

- <u>Non-spendable</u> includes fund balance amounts that cannot be spent either because it is not in spendable form or because legal or contractual constraints.
- Restricted includes fund balance amounts that are constrained for specific purposes which are externally imposed by external parties, constitutional provision or enabling legislation.
- <u>Committed</u> includes fund balance amounts that are constrained for specific purposes that are internally imposed by the government through formal action of the highest level of decision making authority and does not lapse at year-end.
- <u>Assigned</u> includes fund balance amounts that are intended to be used for specific purposes that are neither considered restricted or committed. Fund Balance may be assigned by the Business Administrator.
- <u>Unassigned</u> includes balance within the General Fund which has not been classified within the above mentioned categories and negative fund balances in other governmental funds

Reserves represent those portions of fund equity not available for appropriation for expenditure or legally segregated for a specific future use. Designated fund balances represent plans for future use of financial resources.

P. Net Position

Net position, represents the difference between summation of assets and deferred outflows of resources, and the summation of liabilities and deferred inflows of resources. Net position is classified in the following three components:

- <u>Net Investment in Capital Assets</u> This component represents capital assets, net of accumulated depreciation, net of outstanding balances of borrowings used for acquisition, construction, or improvement of those assets.
- <u>Restricted</u> Net position is reported as restricted when there are limitations imposed on their use either through the enabling legislation adopted by the District or through external restrictions imposed by creditors, grantors or laws or regulations of other governments.
- <u>Unrestricted</u> Net position is reported as unrestricted when it does not meet the criteria of the other two components of net position.

Q. Use of Estimates

The preparation of financial statements in conformity with generally accepted accounting principles requires management to make estimates and assumptions that affect the reported amount of assets and liabilities and disclosure of contingent assets and liabilities at the date of the financial statements and the reported amounts of revenues and expenses during the reporting period. Actual results could differ from those estimates.

Notes to Financial Statements (continued) For the year ended December 31, 2015

NOTE 2: SUMMARY OF SIGNIFICANT ACCOUNTING POLICIES (continued)

R. Impact of Recently Issued Accounting Principles

Recently Issued and Adopted Accounting Pronouncements

In March 2012, the GASB issued Statement 66, *Technical Corrections*—2012—an amendment of GASB Statements No. 10 and No. 62. GASB 66 improves accounting and financial reporting for a governmental financial reporting entity by resolving conflicting guidance that resulted from the issuance of two pronouncements, Statements No. 54, *Fund Balance Reporting and Governmental Fund Type Definitions*, and No. 62, *Codification of Accounting and Financial Reporting Guidance Contained in Pre-November 30, 1989 FASB and AICPA Pronouncements*. This Statement is effective for periods beginning after December 15, 2012 although the District elected to early implement Statement 62 in fiscal year 2012. The adoption of GASB 66 does not have any impact on the District's financial statements.

In March 2012, the GASB issued Statement 65, *Items Previously Reported as Assets and Liabilities*. GASB 65 establishes accounting and financial reporting standards that reclassify, as deferred outflows of resources or deferred inflows of resources, certain items that were previously reported as assets and liabilities. This Statement is effective for periods beginning after December 15, 2012. The adoption of GASB 65 does not have any impact on the District's financial statements.

In June 2012, the GASB issued Statement 68, Accounting and Financial Reporting for Pensions—an amendment of GASB Statement 27. GASB 68 improves accounting and financial reporting by state and local governments for pensions. It also improves information provided by state and local governmental employers about financial support for pensions that is provided by other entities. This Statement results from a comprehensive review of the effectiveness of existing standards of accounting and financial reporting for pensions with regard to providing decision-useful information, supporting assessments of accountability and inter-period equity, and creating additional transparency. This Statement is effective for fiscal years beginning after June 15, 2014. The adoption of GASB 68 does not have any impact on the District's financial statements.

S. Fair Value Measurement

The District categorizes its assets and liabilities measured at fair value into a three-level hierarchy based on the priority of the inputs to the valuation technique used to determine fair value. The fair value hierarchy gives the highest priority to quoted prices in active markets for identical assets or liabilities (Level I) and the lowest priority to unobservable inputs (Level III). If the inputs used in the determination of the fair value measurement fall within different levels of the hierarchy, the categorization is based on the lowest level input that is significant to the fair value measurement. Assets and liabilities valued at fair value are categorized based on the inputs to the valuation techniques as follows:

Level I – Inputs that utilize quoted prices (unadjusted) in active markets for identical assets or liabilities that the District has the ability to access. Fair values for these instruments are estimated using pricing models or quoted prices of securities with similar characteristics.

Notes to Financial Statements (continued) For the year ended December 31, 2015

NOTE 2: SUMMARY OF SIGNIFICANT ACCOUNTING POLICIES (continued)

S. Fair Value Measurement (continued)

Level II – Inputs that include quoted market prices for similar assets and liabilities in active markets and inputs that are observable for the asset or liability, either directly or indirectly, for substantially the full term of the financial instrument.

Level III – Inputs that are unobservable inputs for the asset or liability, which are typically based on an entity's assumptions, as there is little, if any, related market activity. Fair values for these instruments are estimated using appraised values. Subsequent to initial recognition, the District may remeasure the carrying value of assets and liabilities measured on a nonrecurring basis to fair value. Adjustments to fair value usually result when certain assets are impaired. Such assets are written down from their carrying amounts to their fair value.

The following methods and assumptions were used by the District in estimating the fair value of its financial instruments:

Fixed Account Investment Contract: Valued at the contract's market value as reported by the insurance company.

The preceding methods described above may produce a fair value calculation that may not be indicative of net realizable value or reflective of future fair values. Furthermore, while the Plan believes its valuation methods are appropriate and consistent with other market participants, the use of different methodologies or assumptions to determine the fair value of certain financial instruments could result in a different fair value measurement at the reporting date.

The table on the following page sets forth by level, within the fair value hierarchy, the LOSAP's assets at fair value as of December 31, 2015.

T. Comparative Totals

Comparative total data for the prior year has been presented in the accompanying financial statements in order to provide an understanding of changes in the District's financial position. This information has not been subjected to the audit procedures applied in the audit of the basic financial statements and has been marked as memorandum only.

U. Subsequent Events

Fire District No. 1 of the Township of South Brunswick has evaluated subsequent events occurring after December 31, 2015 through the date of March 02, 2016, which is the date the financial statements were available to be issued.

Notes to Financial Statements (continued) For the year ended December 31, 2015

NOTE 3: CASH AND CASH EQUIVALENTS

The Fire District is governed by the deposit and investment limitations of New Jersey state law. The deposits and investments held at December 31, 2015, and reported at fair value are as follows:

Deposits:

Demand Deposits	\$ 571,748
Total Deposits	\$ 571,748
Reconciliation to Governmental Fund Statements: Governmental Funds	\$ 571,748
Total	\$ 571,748

Custodial Credit Risk

Custodial credit risk is the risk that, in the event of a bank failure, the District's deposits may not be returned. The District does not have a deposit policy for custodial credit risk. As of December 31, 2015, the District's bank balance of \$748,644 was insured or collateralized as follows:

Insured	\$ 251,552
Collaterized not in the District's name	
(New Jersey Cash Management Fund)	437,158
Collaterized in the District's name under GUDPA	 59,934
Total	\$ 748,644

NOTE 4: INVESTMENTS

A. Custodial Credit Risk

For an investment, custodial credit risk is a risk that, in the event of the failure of the counterparty, the Fire District will not be able to recover the value of its investments or collateral securities that are in the possession of an outside party. Investment securities are exposed to custodial credit risk if the securities are uninsured, are not registered in the name of the Fire District, and are held by either the counterparty or the counterparty's trust department or agent but not in the Fire District's name. All of the District's investments are held in the name of the District and are collateralized by GUDPA.

B. Investment Interest Rate Risk

Interest rate risk is the risk that changes in interest rates that will adversely affect the fire value of an investment. The Fire District has no formal investment policy that limits investment maturities as a means of managing its exposure to fair value losses arising from increasing interest rates. Maturities of investments held at December 31, 2015, are provided in the below schedule.

Notes to Financial Statements (continued) For the year ended December 31, 2015

NOTE 4: INVESTMENTS (continued)

C. Investment Credit Risk

The Fire District has no investment policy that limits its investment choices other than the limitation of state law as follows:

- Bonds or other obligations of the United States of America or obligations guaranteed by the United States of America;
- Government money market mutual funds;
- Any obligation that a federal agency or federal instrumentality has issued in accordance
 with an act of Congress, which security has a maturity date not greater than 397 days
 from the date of purchase, provided that such obligations bear a fixed rate of interest not
 dependent on any index or other external factor;
- Bonds or other obligations of the Fire District or bonds or other obligations of the local unit or units within which the Fire District is located:
- Bonds or other obligations, having a maturity date of not more than 397 days from the date of purchase, approved by the Division of Investment in the Department of Treasury for investment by the Fire District;
- Local Government investment pools;
- Deposits with the State of New Jersey Cash Management Fund established pursuant to section 1 of P.L. 1977, c.281; or
- Agreements for the repurchase of fully collateralized securities.

As of December 31, 2015, the Fire District had the following investments and maturities:

	Assets at Fair Value as of December 31, 2015								
		<u>Level 1</u>	1	<u> evel 2</u>	Level 3			<u>Total</u>	
LOSAP:									
Mutual funds:									
Large Growth/Value/Blend	\$	158,969	\$	-	\$	-	\$	158,969	
Mid-Cap Blend/Growth		77,253		-		-		77,253	
Utilities		79,500		-		-		79,500	
International Securities		52,714		-		-		52,714	
Growth		59,915		-		-		59,915	
Small Blend/Value		11,415		-		-		11,415	
Conservative Allocation		24,817		-		-		24,817	
Bonds		26,733		-		-		26,733	
Aggressive Allocation		2,430		-		-		2,430	
Total mutual funds		493,745		-		-		493,745	
Fixed Account Investment Contract		-		-		82,502		82,502	
Total assets at fair value	\$	493,745	\$	=	\$	82,502	\$	576,247	

Notes to Financial Statements (continued) For the year ended December 31, 2015

NOTE 4: INVESTMENTS (continued)

C. Investment Credit Risk (continued)

Level III Gains and Losses

The following table sets forth a summary of changes in the fair value of the LOSAP's Level III assets for the year ended December 31, 2015.

Level 3 Assets Year Ended December 31, 2015

	<u>Fixe</u>	<u>d Account</u>
Balance, beginning of year	\$	74,071
Purchases, sales, issuances,		
and settlements (net)		6,556
Gain and (losses)		1,875
Balance, end of year	\$	82,502

NOTE 5: CAPITAL ASSETS

N.J.S.A. 40A: 14-84 governs the procedures for the acquisition of property and equipment for the fire districts, and the N.J.S.A. 40A: 14-85-87 governs procedures for the issuance of any debt related to such purchases. In summary, fire districts may purchase fire fighting apparatus, equipment, land, and buildings to house such property in an amount not exceeding five mills on the dollar of the least assessed valuation of property within the district upon the approval of the legal voters. Debt may be issued up to \$60,000 or two percent of the assessed valuation of property, whichever is larger.

Capital assets consisted of the following at December 31, 2015:

	Beginning					Ending	
		Balance	<u> </u>	Additions		Retirements	Balance
Governmental Activities:							
Apparatus and Vehicles	\$	2,610,868	\$	117,251	\$	-	\$ 2,728,119
Equipment		661,764		3,450		(44,223)	620,991
Building and Improvements		1,578,315		-		-	1,578,315
Totals at Historical Cost		4,850,947		120,701		(44,223)	4,927,425
Less: Accumulated Depreciation:							
Apparatus and Vehicles		(978,274)		(142,575)		-	(1,120,849)
Equipment		(616,793)		(23,807)		44,223	(596,377)
Building and Improvements		(533,577)		(39,458)		-	(573,035)
Total accumulated depreciation		(2,128,644)		(205,841)		44,223	(2,290,262)
Total capital assets being depreciated							
net of accumulated depreciation	\$	2,722,303	\$	(85,140)	\$	-	\$ 2,637,163

Notes to Financial Statements (continued) For the year ended December 31, 2015

NOTE 6: LONG-TERM OBLIGATIONS

During the year ended December 31, 2015, the following changes occurred in long-term obligations:

	Principal Outstanding January 1, 2015	Increases	<u>Decreases</u>	Principal Outstanding December 31, 2015	Due Within One Year
General Serial Bonds Obligations under Capital Lease	\$ 185,000 468,548	\$ - -	\$ 90,000 _107,695	\$ 95,000 <u>357,202</u>	\$ 95,000
Total Governmental Activities Long-term Liabilities	<u>\$ 653,548</u>	<u>\$ -</u>	<u>\$197,695</u>	<u>\$ 452,202</u>	<u>\$210,120</u>

A. Bonds Payable

Bonds and loans are authorized in accordance with State law by the voters of the Fire District through referendums. All bonds are retired in serial installments within the statutory period of usefulness. Bonds issued by the Fire District are general obligation bonds.

On January 1, 1997, the Fire District issued \$1,250,000 general obligation bonds at interest rates varying from 4% to 6.25% for various construction and renovation projects. The final maturity of these bonds is January 1, 2017.

Principal and interest due on bonds outstanding is as follows:

Year Ending December 31, 2016	<u>Principal</u>	<u>Interest</u>	Total
	\$ 95,000	\$ 5,463	\$ 100,463
	<u>\$ 95,000</u>	\$ 5,46 <u>3</u>	<u>\$ 100,463</u>

B. Capital Leases Payable

The Fire District is leasing fire trucks totaling \$781,155 under capital leases. All capital leases are for term of seven years. The following is a schedule of the future minimum lease payments under these capital leases, and the present value of the net minimum lease payments at December 31, 2015.

Year Ending			
December 31,	Principal	<u>Interest</u>	<u>Total</u>
2016	115,121	12,109	127,230
2017	119,023	8,207	127,230
2018	123,058	4,172	127,230
	\$ 357,202	\$ 24,488	\$ 381,690

Notes to Financial Statements (continued) For the year ended December 31, 2015

NOTE 7: LENGTH OF SERVICE AWARDS PROGRAM

The District has a contractual agreement with volunteer firefighters to reward them based on length of service to ensure continued service.

The Board of Commissioners had a Length of Service Award reserve of approximately \$576,247 as of December 31, 2015.

This is not a pension plan as described under the Employee Retirement Security Act and, therefore, is not guaranteed to the volunteers until they reach the age 65.

NOTE 8: FUNDING

The activities of the Board of Commissioners are primarily funded by the striking of the fire tax on the property owners of the Fire District, as provided for by the state statute. For the year ended December 31, 2015, the fire tax rate on the Fire District No. 1 was approximately \$.078 per \$100 of assessed valuation.

The tax revenue is supplemented by income earned on surplus funds invested in a money market fund and investments during the year. The District also participates in the Supplemental Fire Services Program and received a basic entitlement grant of approximately \$6,298.

NOTE 9: RISK MANAGEMENT

The District is exposed to various risks of loss related to torts; theft of, damage to, and destruction of assets; errors and omissions; injuries to employees; and natural disasters.

Property and Liability Insurance

The District maintains commercial insurance coverage for property, liability and surety bonds. Insurance coverage was maintained in amounts consistent with prior years. The District did not have any claims that exceeded coverage.

NOTE 10: INTERFUND RECEIVABLE/PAYABLE

As of December 31, 2015, the following interfund balances remained on the balance sheet:

	Interfund	Interfund
<u>Fund</u>	Receivable	<u>Payable</u>
General	\$ 275,286	\$ -
Capital projects	_	275,286
Total	<u>\$ 275,286</u>	<u>\$ 275,286</u>

The purpose of interfunds are short-term borrowings.

Interfunds receivables are recorded as other receivables. Interfund payables are recorded as other payables.

Notes to Financial Statements (continued) For the year ended December 31, 2015

NOTE 11: FUND BALANCE

General Fund – Of the \$369,561 General Fund fund balance at December 31, 2015, \$62,230 has been assigned to be designated for subsequent year's expenditures; and \$307,331 is unassigned.

Capital Projects Fund – Of the \$161,872 Capital Projects Fund fund balance at December 31, 2015, \$161,872 is restricted for Capital.

Budgetary Comparison Schedule All Governmental Funds For the year ended December 31, 2015

Revenues:	Original <u>Budget</u>	Modified <u>Budget</u>	Actual Budgetary <u>Basis</u>	<u>Variance</u>
Miscellaneous anticipated revenue:				
Investment income	\$ -	\$ -	\$ 448	\$ 448
Other revenue	-	-	22,321	22,321
Total miscellaneous revenues	-		22,769	22,769
Operating grant revenues:				
Supplemental fire service act	6,300	6,300	6,298	(2)
Total operating grant revenue	6,300	6,300	6,298	(2)
Total revenues	6,300	6,300	29,067	22,767
Amount raised by taxation to support				
district budget	771,960	771,960	771,960	
Total anticipated revenues	778,260	778,260	801,027	22,767
Expenditures:				
Operating appropriations:				
Administration:				
Salaries and wages	117,500	122,500	117,470	5,030
Fringe benefits	1,500	1,670	1,669	1
Other expenditures: Professional fees	11,500	11,893	10,844	1,049
Elections	750	350	10,844	248
Furnishings	1.000	630	102	630
Medical services	11,000	7,200	3,330	3,870
Membership dues/software/subscriptions	1,200	1,177	306	871
Office supplies	3,500	3,500	2,298	1,202
Regulation compliance	500	500	-,	500
Advertising	1,000	1,025	1,023	2
Total administration	149,450	150,445	137,042	13,403

Budgetary Comparison Schedule All Governmental Funds For the year ended December 31, 2015

	Original Budget	Modified Budget	Actual Budgetary Basis	Variance
Cost of operations and maintenance:				
Other expenditures:				
Fire protection services	131,500	131,500	131,500	-
Fire marshal services	30,000	30,000	30,000	-
Insurance	75,000	77,600	74,632	2,968
Incentive program	18,000	18,000	11,948	6,052
Sub station	26,500	30,300	26,421	3,879
Communication costs	11,000	11,500	11,452	48
Fire prevention program	6,000	6,000	3,839	2,161
Travel	10,000	9,975	8,038	1,937
Training and education	5,000	5,000	3,690	1,310
Firefighter fitness	4,000	4,000	2,160	1,840
Firefighting support	500	500	<u>-</u>	500
Equipment maintenance and repairs	40,000	40,000	35,278	4,722
Firefighting supplies	3,000	3,000	1,589	1,411
Support services - EMS	5,000	5,000	5,000	· -
Bank service charges	1,000	1,300	1,169	131
Ladder/hose testing	5,000	4,700	3,475	1,225
Public relations	2,000	1,500	1,160	340
Uniforms	650	650	-	650
Maintenance agreements	2,750	2,750	1,749	1,001
Other non-bondable assets	40,000	40,000	26,465	13,535
Total cost of operations and maintenance	416,900	423,275	379,565	43,710
Length of service award program	45,000	37,630	41,725	(4,095)
Capital outlay	130,000	130,000	117,251	12,749
Debt service for capital appropriations:				
Bond principal	90,000	90,000	90,000	_
Interest on bonds	15,768	15,768	11,488	4,280
Capital leases	111,346	111,346	111,346	-
Interest on capital leases	15,886	15,886	15,884	2
Total debt service for capital appropriations	233,000	233,000	228,718	4,282
Total operating appropriations	974,350	974,350	904,301	70,049
Excess (deficiency) of revenues				
under (over) expenditures	(196,090)	(196,090)	(103,274)	92,816
Fund balance, January 1	634,707	634,707	634,707	
Fund balance, December 31	\$ 438,617	\$ 438,617	\$ 531,433	\$ 92,816

FIRE DISTRICT NO. 1 OF THE TOWNSHIP OF SOUTH BRUNSWICK

Long-Term Debt

Schedule of Serial Bonds Payable

For the year ended December 31, 2015

Balance	ecember 31, 2015	95,000	95,000
	ΩІ	\$ 000,00	\$ 000,06
Reti	Retired	\$	\$
	Issued	1	1
Balance	anuary 1, 2015	185,000 \$	185,000 \$
st	-F	\$	\$
Interest	Rate	5.750%	Total
Annual Maturities	Amount	95,000	
	Date	1/1/17	
Amount of	Issue	1,250,000	
Date of	Issue	01/01/1997	
	Issue	General Obligation Bonds, 1997	

FIRE DISTRICT NO. 1 OF THE TOWNSHIP OF SOUTH BRUNSWICK

Long-Term Debt Schedule of Obligations Under Capital Leases For the year ended December 31, 2015

Adjustments December 31, 2015 357,202 357,202 Outstanding Amount 8 \$ 111,346 \$ \$ 111,346 Retired Issued 468,548 \$ 468,548 \$ January 1, 2015 Amount Outstanding \$ s Interest Rate Payable 3.39% Total 109,453 Amount of Original Issue
Principal Interest 781,155 Term of Lease 7 years Date of Lease 2/11/11 Rescue Truck Description



680 Hooper Avenue, Bldg B, Suite 201, Toms River, NJ 08753 • Tel: 732.797.1333
618 Stokes Road, Medford, NJ 08055 • Tel: 609.953.0612
912 Highway 33, Suite 2, Freehold, NJ 07728 • Tel: 732.409.0800
6 E. Park Street, P.O. Box 614, Bordentown, NJ 08505 • Tel: 609.298.8639
795 Canton Street, Troy, PA 16947 • Tel: 570.297.5090

926 Main Street, Suite 103, Rome, PA 18837 • Tel: 570.297.5090

www.hfacpas.com

Board of Fire Commissioners Fire District No. 1 of the Township of South Brunswick Kendall Park, New Jersey

We have audited the basic financial statements of the Fire District No. 1 of the Township of South Brunswick, County of Middlesex, State of New Jersey for the year ended December 31, 2015. In accordance with requirements prescribed by the Local Finance Board and the Division of Local Government Services, Department of Community Affairs, State of New Jersey, the following are the *General Comments* and *Recommendations* for the year then ended.

GENERAL COMMENTS AND RECOMMENDATIONS

Contracts and Agreements Required to be Advertised by (N.J.S.A.40A:11-4)

N.J.S.A.40A:11-4 - Every contract or agreement, for the performance of any work or furnishing or hiring of any materials or supplies, the cost or the contract price whereof is to be paid with or out of public funds not included within the terms of Section 3 of this act, shall be made or awarded only by the governing body of the contracting unit after public advertising for bids and bidding therefore, except as is provided otherwise in this act or specifically by any other Law. No work, materials or supplies shall be undertaken, acquired or furnished for a sum exceeding in the aggregate \$17,500, except by contract or agreement.

It is pointed out that the Board of Fire Commissioners has the responsibility of determining whether the expenditures in any category will exceed the statutory minimum within the fiscal year. Where question arises as to whether any contract or agreement might result in violation of the statute, the solicitor's opinion should be sought before a commitment is made.

The minutes indicate that resolutions were adopted authorizing the awarding of contracts or agreements for "Professional Services," per *N.J.S.A.40A:11-5*.

Inasmuch as the system of records did not provide for an accumulation of payments for categories for the performance of any work or the furnishing or hiring of any materials or supplies, the results of such an accumulation could not reasonably be ascertained. Disbursements were reviewed, however, to determine whether any clear-cut violations existed.

Contracts and Agreements Requiring Solicitation of Quotations

The examination of expenditures did not reveal any individual payments, contracts or agreements in excess of \$2,625 "for the performance of any work or the furnishing or hiring of any materials or supplies", other than those where bids had been previously sought by public advertisement or where a resolution had been previously adopted under the provision of (*N.J.S.A.40A:11-6.1*).

Examination of Bills

A test check of paid bills was made and each bill, upon proper approval, was considered as a separate and individual contract unless the records disclosed it to be a part payment or estimate.

Finding 2015-001:

During our audit, it was noted the District budgeted \$45,000 for the length of service award program expenditures. During the year, a refund was improperly recorded to the expenditure line and subsequent budget transfers from the line item totaling \$7,370 were performed. Once the refund against the expenditure line was reversed, the line item was over expended by \$4,095.

Recommendation:

That the District spends funds in accordance with the approved budget.

Management Response:

This finding will be corrected in the fiscal year ending December 31, 2016.

Examination of Cash Receipts

A test check of cash receipts was made.

Acknowledgment

We received the complete cooperation of all the staff of the District and we greatly appreciate the courtesies extended to the members of the audit team.

During our review, we did not note any problems or weaknesses significant enough that would affect our ability to express an opinion on the financial statements taken as a whole.

Should you have any questions, please contact us.

HOLMAN FRENIA ALLISON, P.C.

Certified Public Accountants

March 02, 2016 Toms River, New Jersey